

Survey Response Counts

Section: Purpose and Direction

Question / Institution			Strongl	y Agree	Agree		Neutral		Disagre	е	Strongly	•	Not App	olicable	То	otal
Question/ institution			#	%	#	%	#	%	#	%	Disagre #	e %	#	%	#	%
1. In my school,	OlNeill High Ceheel	Average Score	63	19.5%	194	60.06%	49	15.17%	15	4.64%	2	0.62%	0	0%	323	100%
programs and services are available to help me	O'Neill High School	3.93	63	19.5%	194	60.06%	49	15.17%	15	4.64%	2	0.62%	0	0%	323	100%
succeed.	To	otal	63	19.5%	194	60.06%	49	15.17%	15	4.64%	2	0.62%	0	0%	323	100%
2. In my school, the	urnose and O'Neill High School		56	17.34%	189	58.51%	60	18.58%	14	4.33%	3	0.93%	1	0.31%	323	100%
ourpose and O'Neill High School 3.86		56	17.34%	189	58.51%	60	18.58%	14	4.33%	3	0.93%	1	0.31%	323	100%	
explained to me and my family.	explained to me and my		56	17.34%	189	58.51%	60	18.58%	14	4.33%	3	0.93%	1	0.31%	323	100%
3. In my school, a high	Olbiciii Iliah Cabaal	Average Score	73	22.6%	171	52.94%	62	19.2%	13	4.02%	1	0.31%	3	0.93%	323	100%
quality education is	O'Neill High School	3.91	73	22.6%	171	52.94%	62	19.2%	13	4.02%	1	0.31%	3	0.93%	323	100%
offered.	To	otal	73	22.6%	171	52.94%	62	19.2%	13	4.02%	1	0.31%	3	0.93%	323	100%
4. In my school, all	Olbiciii Iliah Cabaal	Average Score	21	6.5%	85	26.32%	119	36.84%	58	17.96%	30	9.29%	10	3.1%	323	100%
students are treated with	O'Neill High School	2.93	21	6.5%	85	26.32%	119	36.84%	58	17.96%	30	9.29%	10	3.1%	323	100%
respect.	espect. Total		21	6.5%	85	26.32%	119	36.84%	58	17.96%	30	9.29%	10	3.1%	323	100%
5. In my school, teachers	ON - WILLIAM OF FEEL		50	15.48%	168	52.01%	85	26.32%	14	4.33%	4	1.24%	2	0.62%	323	100%
work together to improve student	3 /4		50	15.48%	168	52.01%	85	26.32%	14	4.33%	4	1.24%	2	0.62%	323	100%
learning.	To	otal	50	15.48%	168	52.01%	85	26.32%	14	4.33%	4	1.24%	2	0.62%	323	100%
	Total			16.28%	807	49.97%	375	23.22%	114	7.06%	40	2.48%	16	0.99%	1,615	100%

Section: Governance and Leadership



			Strongly	y Agree	Agree		Neutral		Disagre		Strongly		Not App	olicable	То	tal
Question / Institution			#	%	#	%	#	%	#	%	Disagre		#	%	#	%
			_								#	%		_		
6. In my school, rules are	O'Neill High School	Average Score	43	13.44%	120	37.5%	84	26.25%	52	16.25%	17	5.31%	4	1.25%	320	100%
applied equally to all	pplied equally to all 3.34		43	13.44%	120	37.5%	84	26.25%	52	16.25%	17	5.31%	4	1.25%	320	100%
students.	students. Total		43	13.44%	120	37.5%	84	26.25%	52	16.25%	17	5.31%	4	1.25%	320	100%
	Average Score		17	5.31%	80	25%	137	42.81%	69	21.56%	13	4.06%	4	1.25%	320	100%
7. In my school, students treat adults with respect.	O'Neill High School	3.02	17	5.31%	80	25%	137	42.81%	69	21.56%	13	4.06%	4	1.25%	320	100%
a car acamo man respecti	To	otal	17	5.31%	80	25%	137	42.81%	69	21.56%	13	4.06%	4	1.25%	320	100%
8. In my school, the	Olbiciii Iliah Cabaal	Average Score	91	28.44%	161	50.31%	60	18.75%	5	1.56%	3	0.94%	0	0%	320	100%
principal and teachers have high expectations	rincipal and teachers ave high expectations O'Neill High School 4.04		91	28.44%	161	50.31%	60	18.75%	5	1.56%	3	0.94%	0	0%	320	100%
of me.	g .		91	28.44%	161	50.31%	60	18.75%	5	1.56%	3	0.94%	0	0%	320	100%
	Total		151	15.73%	361	37.6%	281	29.27%	126	13.12%	33	3.44%	8	0.83%	960	100%

Section: Teaching and Assessing for Learning

Our allem Herallfordien			Strongl	y Agree	Agree		Neutral		Disagre	е	Strongly		Not App	olicable	То	otal
Question / Institution			#	%	#	%	#	%	#	%	Disagre		#	%	#	%
											#	%				
9. My school gives me	O'Neill High School	Average Score	60	18.87%	180	56.6%	66	20.75%	9	2.83%	1	0.31%	2	0.63%	318	100%
multiple assessments to check my understanding	f what was taught. 3.89 Total O. My school provides O. My school provides		60	18.87%	180	56.6%	66	20.75%	9	2.83%	1	0.31%	2	0.63%	318	100%
of what was taught.			60	18.87%	180	56.6%	66	20.75%	9	2.83%	1	0.31%	2	0.63%	318	100%
10. My school provides			58	18.24%	194	61.01%	56	17.61%	9	2.83%	1	0.31%	0	0%	318	100%
me with challenging curriculum and learning	O'Neill High School	3.94	58	18.24%	194	61.01%	56	17.61%	9	2.83%	1	0.31%	0	0%	318	100%
experiences.	To	otal	58	18.24%	194	61.01%	56	17.61%	9	2.83%	1	0.31%	0	0%	318	100%
11. My school prepares	O'Neill High School	Average Score	44	13.84%	165	51.89%	74	23.27%	22	6.92%	9	2.83%	4	1.26%	318	100%
me to deal with issues I	O Neili High School	3.63	44	13.84%	165	51.89%	74	23.27%	22	6.92%	9	2.83%	4	1.26%	318	100%
may face in the future.	may face in the future. Total		44	13.84%	165	51.89%	74	23.27%	22	6.92%	9	2.83%	4	1.26%	318	100%
	Average Score		47	14.78%	172	54.09%	69	21.7%	22	6.92%	6	1.89%	2	0.63%	318	100%
12. My school motivates o'Neill High School 3.71		3.71	47	14.78%	172	54.09%	69	21.7%	22	6.92%	6	1.89%	2	0.63%	318	100%
	Total		47	14.78%	172	54.09%	69	21.7%	22	6.92%	6	1.89%	2	0.63%	318	100%



Question / Institution			Strongl	y Agree	Agree		Neutral		Disagre	е	Strongly		Not Ap	plicable	To	otal
Question/institution			#	%	#	%	#	%	#	%	Disagre #	e %	#	%	#	%
13. My school offers	nortunities for my O'Neill High School		54	16.98%	148	46.54%	86	27.04%	22	6.92%	5	1.57%	3	0.94%	318	100%
opportunities for my	O'Neill High School	3.68	54	16.98%	148	46.54%	86	27.04%	22	6.92%	5	1.57%	3	0.94%	318	100%
involved in school activities and my learning.	т	otal	54	16.98%	148	46.54%	86	27.04%	22	6.92%	5	1.57%	3	0.94%	318	100%
14. My school makes	O'Neill High School	Average Score	59	18.55%	128	40.25%	78	24.53%	32	10.06%	18	5.66%	3	0.94%	318	100%
sure there is at least one adult who knows me well	O Neili High School	3.53	59	18.55%	128	40.25%	78	24.53%	32	10.06%	18	5.66%	3	0.94%	318	100%
and shows interest in my education and future.	Total		59	18.55%	128	40.25%	78	24.53%	32	10.06%	18	5.66%	3	0.94%	318	100%
15. My school provides	OlNoill High Cohool			13.21%	181	56.92%	62	19.5%	21	6.6%	7	2.2%	5	1.57%	318	100%
learning services for me	ices for me 3.68		42	13.21%	181	56.92%	62	19.5%	21	6.6%	7	2.2%	5	1.57%	318	100%
according to my needs.	Total		42	13.21%	181	56.92%	62	19.5%	21	6.6%	7	2.2%	5	1.57%	318	100%
16. All of my teachers	OlNoill High Cohool	Average Score	50	15.72%	169	53.14%	63	19.81%	29	9.12%	5	1.57%	2	0.63%	318	100%
use a variety of teaching methods and learning	O'Neill High School	3.7	50	15.72%	169	53.14%	63	19.81%	29	9.12%	5	1.57%	2	0.63%	318	100%
activities to help me develop the skills I will need to succeed.	Total		50	15.72%	169	53.14%	63	19.81%	29	9.12%	5	1.57%	2	0.63%	318	100%
17. All of my teachers	Olbiciii III ale Och col	Average Score	17	5.35%	89	27.99%	115	36.16%	70	22.01%	18	5.66%	9	2.83%	318	100%
change their teaching to	O'Neill High School	2.97	17	5.35%	89	27.99%	115	36.16%	70	22.01%	18	5.66%	9	2.83%	318	100%
meet my learning needs.	To	otal	17	5.35%	89	27.99%	115	36.16%	70	22.01%	18	5.66%	9	2.83%	318	100%
18. All of my teachers	Oliveria I I I I I I I I I I I I I I I I I I I	Average Score	45	14.15%	194	61.01%	59	18.55%	13	4.09%	5	1.57%	2	0.63%	318	100%
explain their expectations for learning	O'Neill High School	3.8	45	14.15%	194	61.01%	59	18.55%	13	4.09%	5	1.57%	2	0.63%	318	100%
and behavior so I can be successful.	То	otal	45	14.15%	194	61.01%	59	18.55%	13	4.09%	5	1.57%	2	0.63%	318	100%
19. All of my teachers	OlNoill High Cohool	Average Score	76	23.9%	168	52.83%	55	17.3%	15	4.72%	2	0.63%	2	0.63%	318	100%
use tests, projects, presentations, and	O'Neill High School	3.93	76	23.9%	168	52.83%	55	17.3%	15	4.72%	2	0.63%	2	0.63%	318	100%
portfolios to check my understanding of what was taught.	То	otal	76	23.9%	168	52.83%	55	17.3%	15	4.72%	2	0.63%	2	0.63%	318	100%
20. All of my teachers	O'Neill High School	Average Score	47	14.78%	179	56.29%	69	21.7%	16	5.03%	6	1.89%	1	0.31%	318	100%
provide me with information about my	O Neill Flight School	3.76	47	14.78%	179	56.29%	69	21.7%	16	5.03%	6	1.89%	1	0.31%	318	100%
learning and grades.	To	otal	47	14.78%	179	56.29%	69	21.7%	16	5.03%	6	1.89%	1	0.31%	318	100%



			Strongly	y Agree	Agree		Neutral		Disagree		Strongly		Not Applicable		Total	
Question / Institution			#	%	#	%	#	%	#	%	Disagre		#	%	#	%
											#	%				
21. All of my teachers	O'Noill High Cohool	Average Score	49	15.41%	153	48.11%	81	25.47%	28	8.81%	3	0.94%	4	1.26%	318	100%
keep my family informed of my academic	keep my family informed O'Neill High School 3.64		49	15.41%	153	48.11%	81	25.47%	28	8.81%	3	0.94%	4	1.26%	318	100%
progress.	To	otal	49	15.41%	153	48.11%	81	25.47%	28	8.81%	3	0.94%	4	1.26%	318	100%
22. All of my teachers	O'Noill High School	Average Score	47	14.78%	156	49.06%	75	23.58%	22	6.92%	13	4.09%	5	1.57%	318	100%
fairly grade and evaluate	o Neill High Ochool		47	14.78%	156	49.06%	75	23.58%	22	6.92%	13	4.09%	5	1.57%	318	100%
my work.	y work. Total		47	14.78%	156	49.06%	75	23.58%	22	6.92%	13	4.09%	5	1.57%	318	100%
	Total		695	15.61%	2,276	51.12%	1,008	22.64%	330	7.41%	99	2.22%	44	0.99%	4,452	100%

Section: Resources and Support Systems

Overtion (Institution			Strongl	y Agree	Agree		Neutral		Disagre	е	Strongly		Not App	olicable	To	otal
Question / Institution			#	%	#	%	#	%	#	%	Disagre #	e %	#	%	#	%
23. In my school, the		Average Score	63	19.94%	159	50.32%	59	18.67%	23	7.28%	9	2.85%	3	0.95%	316	100%
building and grounds are safe, clean, and	O'Neill High School	3.74	63	19.94%	159	50.32%	59	18.67%		7.28%	9	2.85%	3	0.95%	316	100%
provide a healthy place for learning.	Т	otal	63	19.94%	159	50.32%	59	18.67%	23	7.28%	9	2.85%	3	0.95%	316	100%
24. In my school,	O'Neill High School	Average Score	13	4.11%	84	26.58%	117	37.03%	66	20.89%	30	9.49%	6	1.9%	316	100%
students respect the	•	2.89	13	4.11%	84	26.58%	117	37.03%	66	20.89%	30	9.49%	6	1.9%	316	100%
property of others.	Total		13	4.11%	84	26.58%	117	37.03%	66	20.89%	30	9.49%	6	1.9%	316	100%
25. In my school, a	OlNoill High Sohool	Average Score		26.27%	169	53.48%	52	16.46%	7	2.22%	3	0.95%	2	0.63%	316	100%
variety of resources are available to help me	O'Neill High School	4.0	83	26.27%	169	53.48%	52	16.46%	7	2.22%	3	0.95%	2	0.63%	316	100%
succeed (e.g., teaching staff, technology, media center).	Т	otal	83	26.27%	169	53.48%	52	16.46%	7	2.22%	3	0.95%	2	0.63%	316	100%
26. In my school,	Average Score	Average Score	84	26.58%	163	51.58%	46	14.56%	15	4.75%	8	2.53%	0	0%	316	100%
computers are up-to- date and used by	O'Neill High School	3.95	84	26.58%	163	51.58%	46	14.56%	15	4.75%	8	2.53%	0	0%	316	100%
teachers to help me learn.	To	otal	84	26.58%	163	51.58%	46	14.56%	15	4.75%	8	2.53%	0	0%	316	100%



			Strongl	y Agree	Agree		Neutral		Disagre	е	Strongly	•	Not App	licable	То	tal
Question / Institution			#	%	#	%	#	%	#	%	Disagre	е	#	%	#	%
			"	70	,,	70	"	70	.,	70	#	%		70	.,	70
27. In my school,	Olbi-ili ili ak Oak aal	Average Score	17	5.38%	87	27.53%	112	35.44%	54	17.09%	37	11.71%	9	2.85%	316	100%
students help each other	dents help each other O'Neill High School 2.89		17	5.38%	87	27.53%	112	35.44%	54	17.09%	37	11.71%	9	2.85%	316	100%
friends.	•		17	5.38%	87	27.53%	112	35.44%	54	17.09%	37	11.71%	9	2.85%	316	100%
28. In my school, I can	Average Score		99	31.33%	160	50.63%	38	12.03%	12	3.8%	4	1.27%	3	0.95%	316	100%
participate in activities	O'Neill High School	4.04	99	31.33%	160	50.63%	38	12.03%	12	3.8%	4	1.27%	3	0.95%	316	100%
that interest me.	Т	otal	99	31.33%	160	50.63%	38	12.03%	12	3.8%	4	1.27%	3	0.95%	316	100%
29. In my school, I have	Olbi-Sillist Oak ad	Average Score	70	22.15%	163	51.58%	60	18.99%	15	4.75%	5	1.58%	3	0.95%	316	100%
access to counseling, career planning, and	3 85		70	22.15%	163	51.58%	60	18.99%	15	4.75%	5	1.58%	3	0.95%	316	100%
other programs to help me in school.	ther programs to help		70	22.15%	163	51.58%	60	18.99%	15	4.75%	5	1.58%	3	0.95%	316	100%
	Total		429	19.39%	985	44.53%	484	21.88%	192	8.68%	96	4.34%	26	1.18%	2,212	100%

Section: Using Results for Continuous Improvement

Occasion Described on			Strongl	y Agree	Agree		Neutral		Disagre	е	Strongly		Not App	olicable	To	otal
Question / Institution			#	%	#	%	#	%	#	%	Disagre	9	#	%	#	%
											#	<u>%</u>				
30. My school shares	OIN - III I II - II O - II I	Average Score	41	13.02%	164	52.06%	84	26.67%	18	5.71%	7	2.22%	1	0.32%	315	100%
information about school success with my	O'Neill High School	3.67		13.02%	164	52.06%	84	26.67%	18	5.71%	7	2.22%	1	0.32%	315	100%
family and community members.			41	13.02%	164	52.06%	84	26.67%	18	5.71%	7	2.22%	1	0.32%	315	100%
31. My school considers	OINI-III III ob Oak aal	Average Score	30	9.52%	135	42.86%	82	26.03%	41	13.02%	21	6.67%	6	1.9%	315	100%
students' opinions when planning ways to	O'Neill High School	3.3	30	9.52%	135	42.86%	82	26.03%	41	13.02%	21	6.67%	6	1.9%	315	100%
improve the school.	To	otal	30	9.52%	135	42.86%	82	26.03%	41	13.02%	21	6.67%	6	1.9%	315	100%
32. My school prepares	OINI-III III ob Oak aal	Average Score	60	19.05%	177	56.19%	59	18.73%	11	3.49%	5	1.59%	3	0.95%	315	100%
me for success in the	o item riigh ochool		60	19.05%	177	56.19%	59	18.73%	11	3.49%	5	1.59%	3	0.95%	315	100%
next school year.	ext school year. Total		60	19.05%	177	56.19%	59	18.73%	11	3.49%	5	1.59%	3	0.95%	315	100%
	Total		131	13.86%	476	50.37%	225	23.81%	70	7.41%	33	3.49%	10	1.06%	945	100%

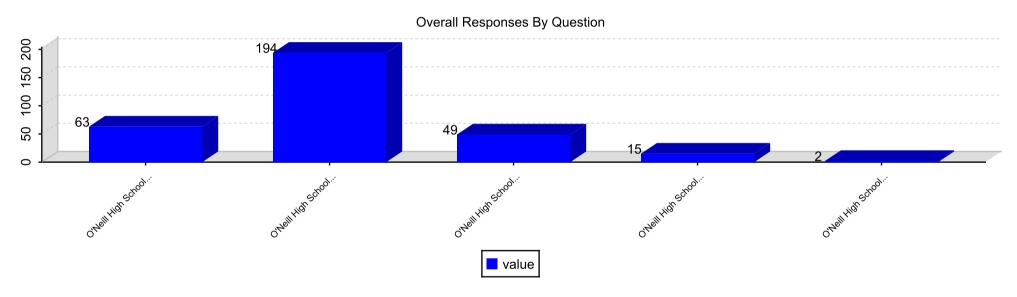


Responses By Section and Question

Section: Purpose and Direction

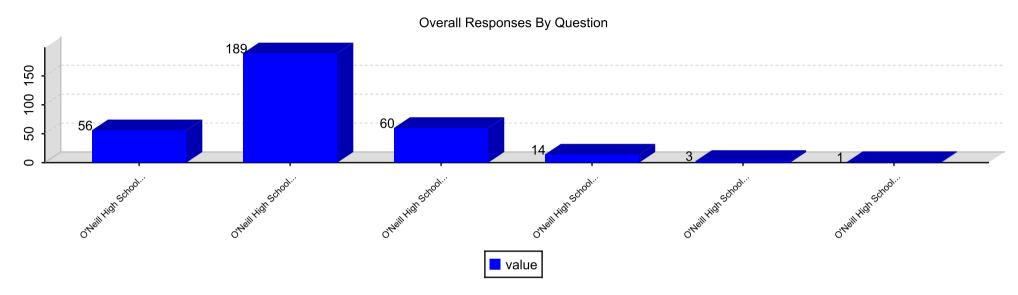
Responses By Question

Question 1. In my school, programs and services are available to help me succeed.

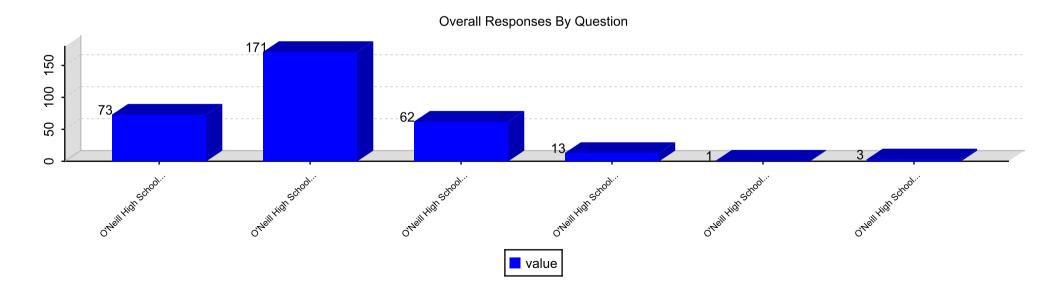


Question 2. In my school, the purpose and expectations are clearly explained to me and my family.



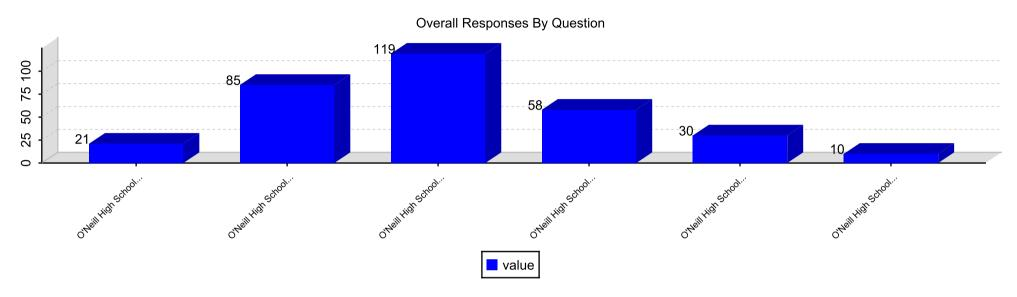


Question 3. In my school, a high quality education is offered.



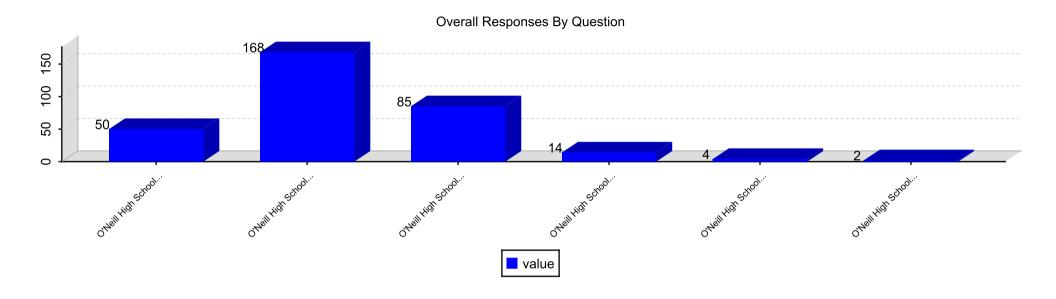


Question 4. In my school, all students are treated with respect.



Question 5. In my school, teachers work together to improve student learning.



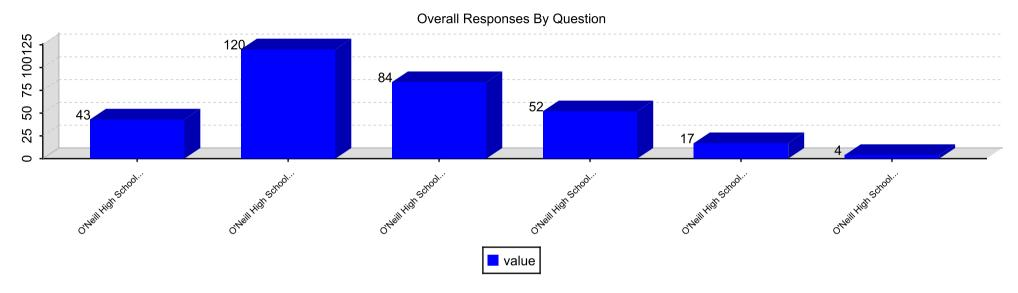


Section: Governance and Leadership

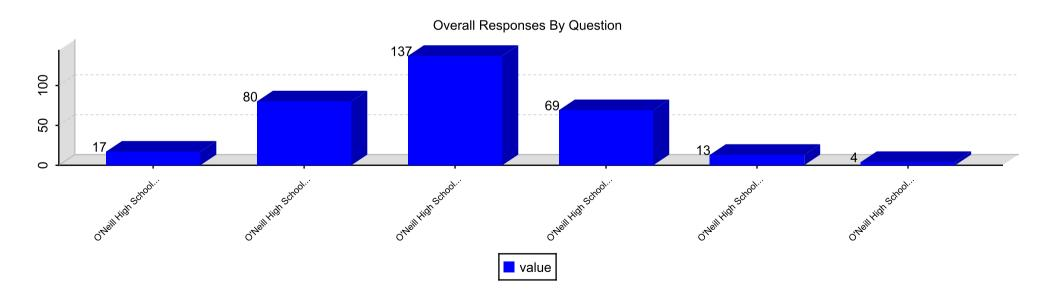
Responses By Question

Question 6. In my school, rules are applied equally to all students.



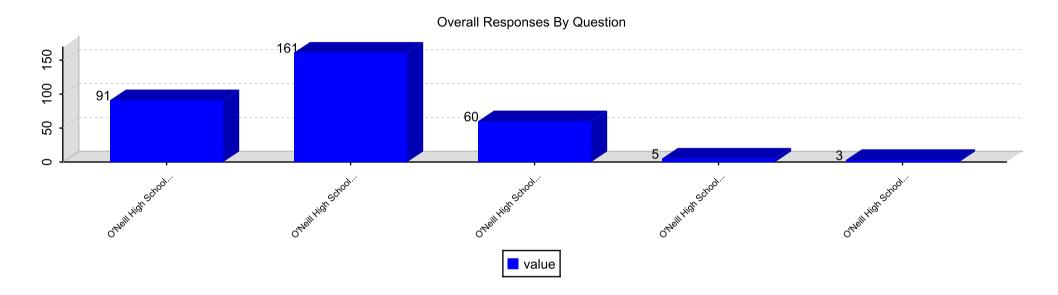


Question 7. In my school, students treat adults with respect.





Question 8. In my school, the principal and teachers have high expectations of me.

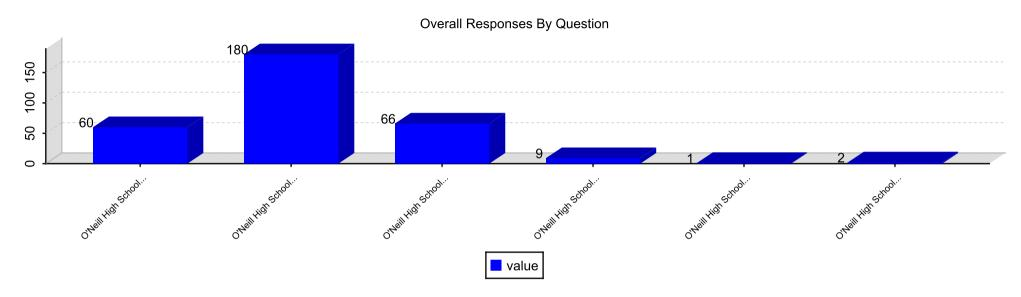


Section: Teaching and Assessing for Learning

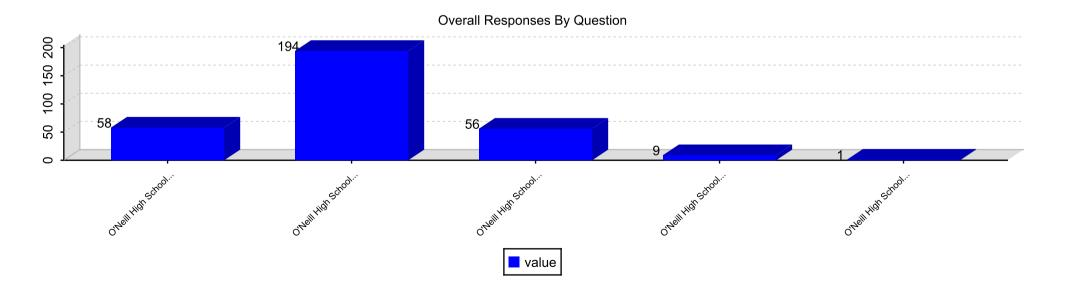
Responses By Question

Question 9. My school gives me multiple assessments to check my understanding of what was taught.



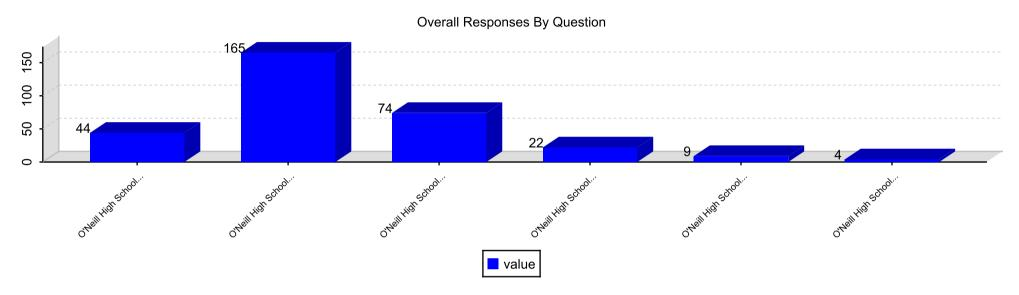


Question 10. My school provides me with challenging curriculum and learning experiences.



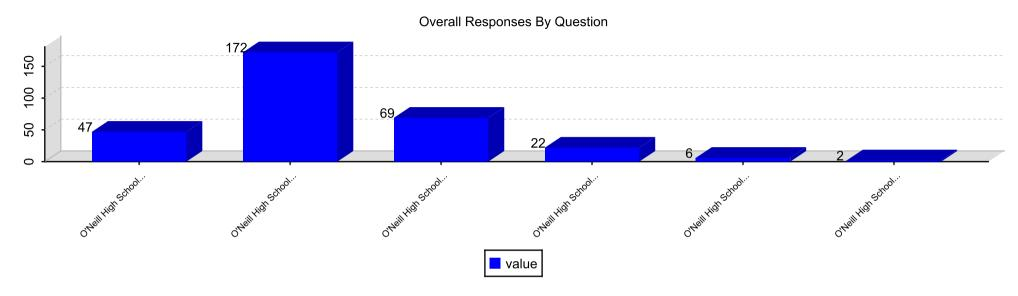


Question 11. My school prepares me to deal with issues I may face in the future.

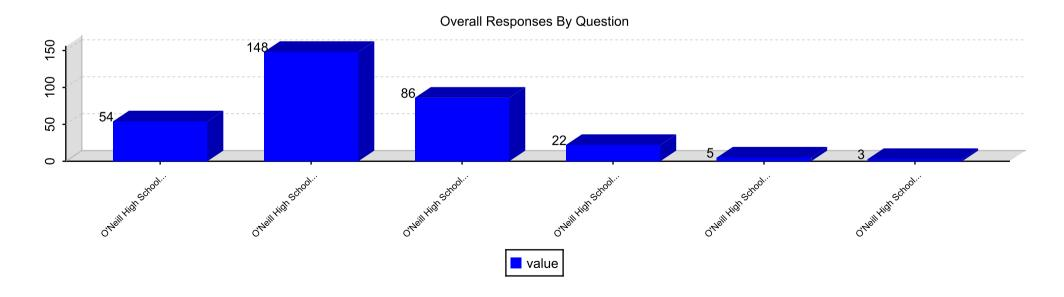


Question 12. My school motivates me to learn new things.



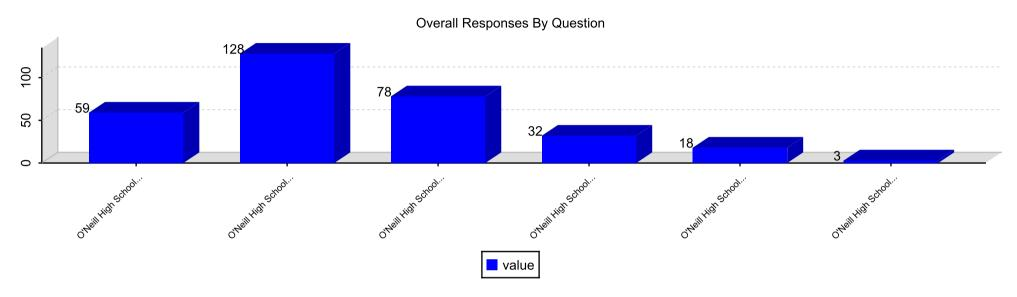


Question 13. My school offers opportunities for my family to become involved in school activities and my learning.



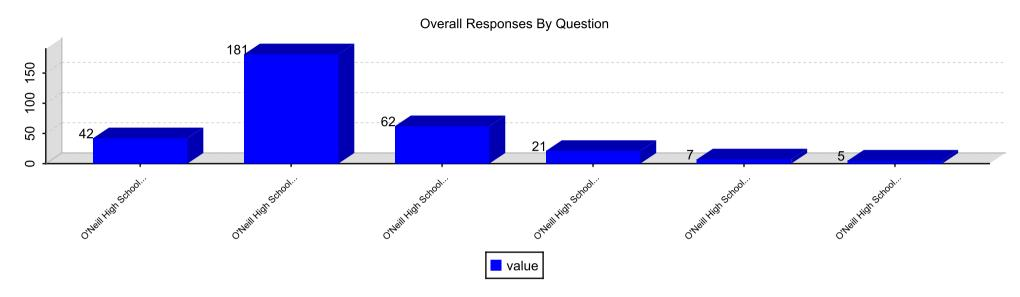


Question 14. My school makes sure there is at least one adult who knows me well and shows interest in my education and future.

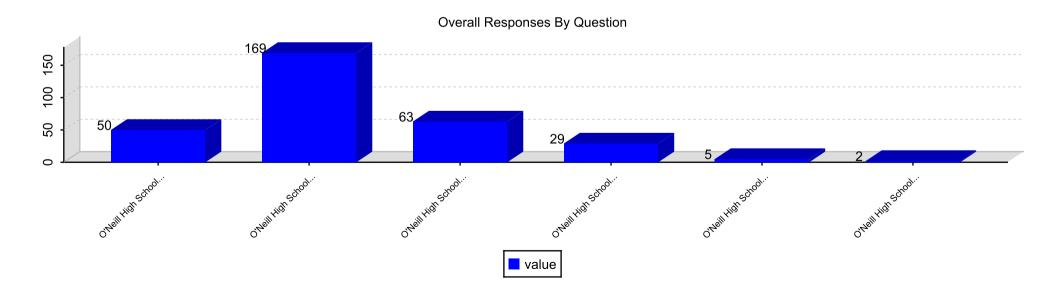


Question 15. My school provides learning services for me according to my needs.



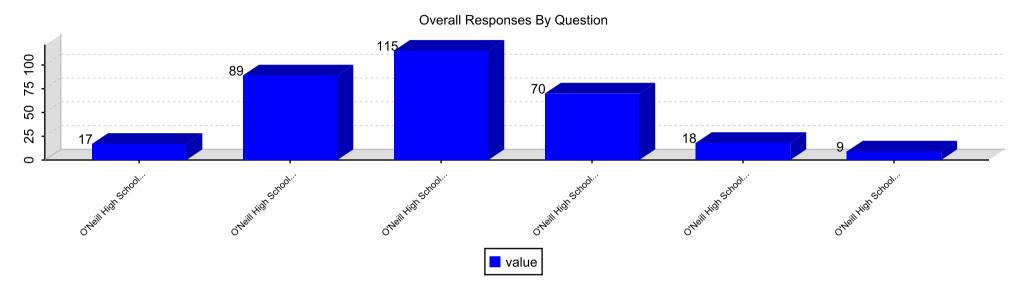


Question 16. All of my teachers use a variety of teaching methods and learning activities to help me develop the skills I will need to succeed.



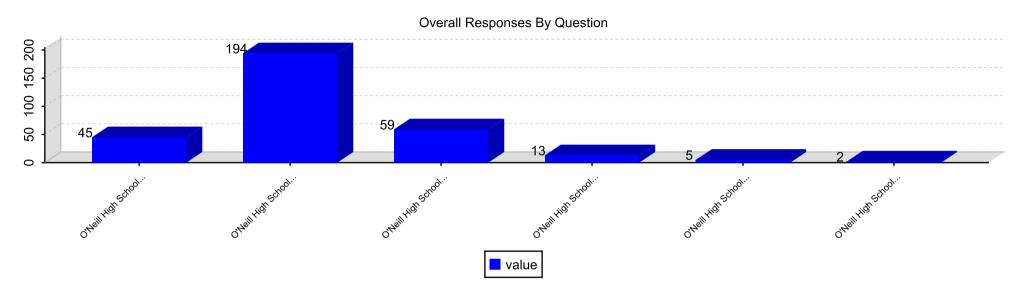


Question 17. All of my teachers change their teaching to meet my learning needs.

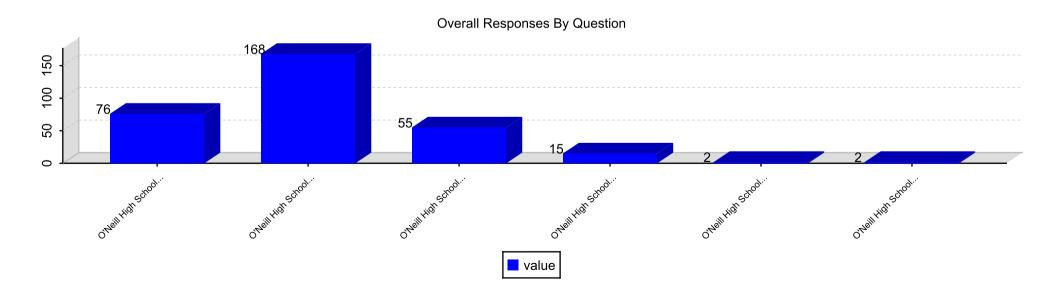


Question 18. All of my teachers explain their expectations for learning and behavior so I can be successful.

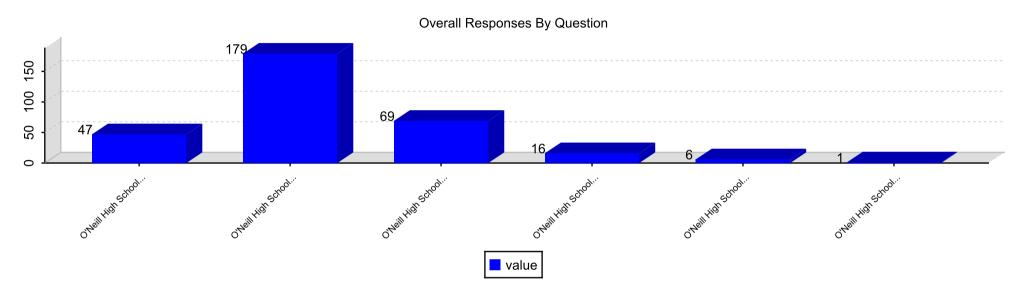




Question 19. All of my teachers use tests, projects, presentations, and portfolios to check my understanding of what was taught.

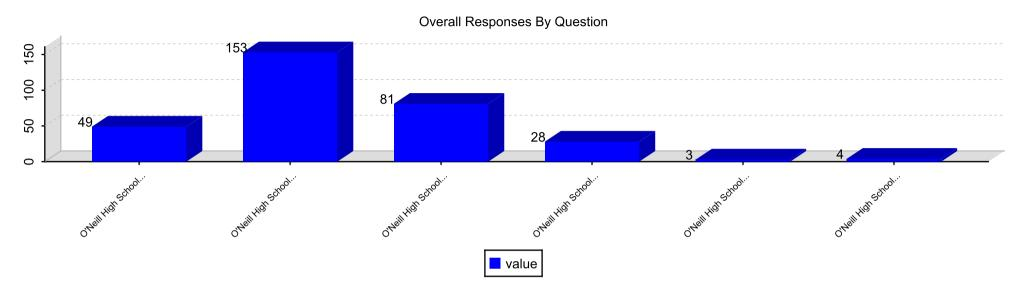


Question 20. All of my teachers provide me with information about my learning and grades.

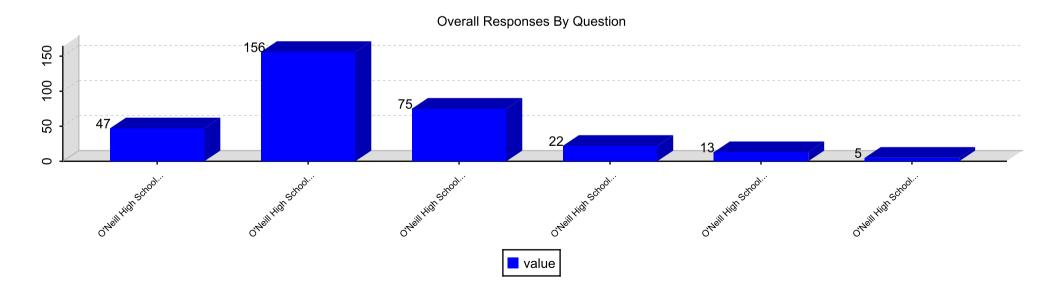


Question 21. All of my teachers keep my family informed of my academic progress.





Question 22. All of my teachers fairly grade and evaluate my work.

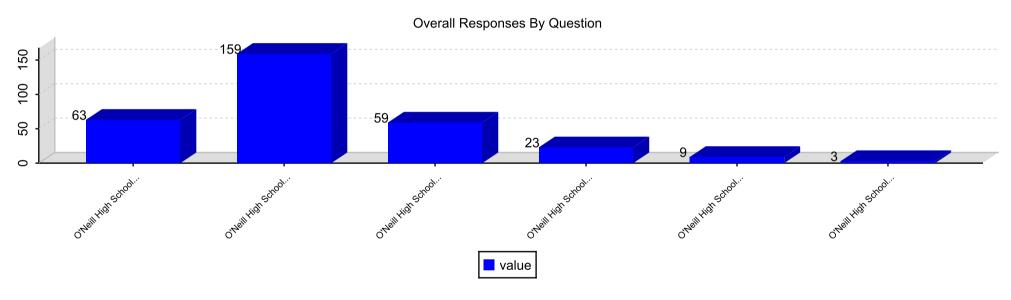




Section: Resources and Support Systems

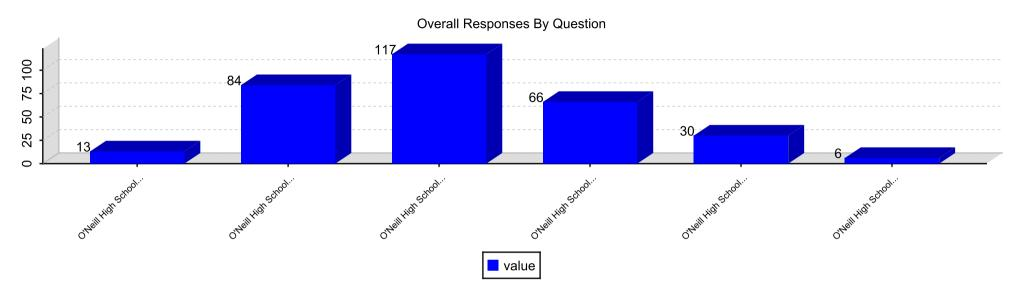
Responses By Question

Question 23. In my school, the building and grounds are safe, clean, and provide a healthy place for learning.

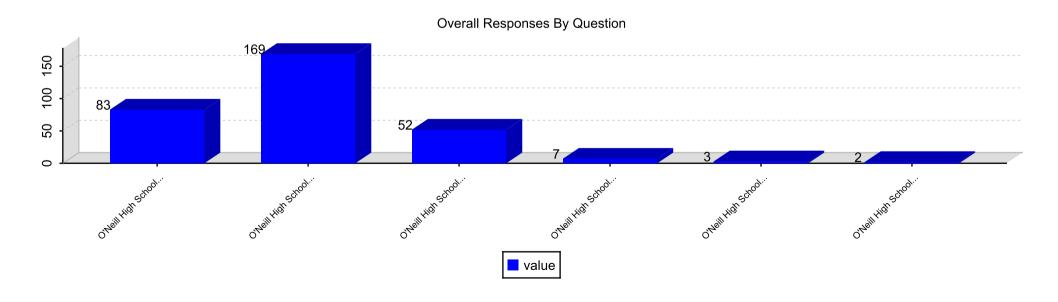


Question 24. In my school, students respect the property of others.



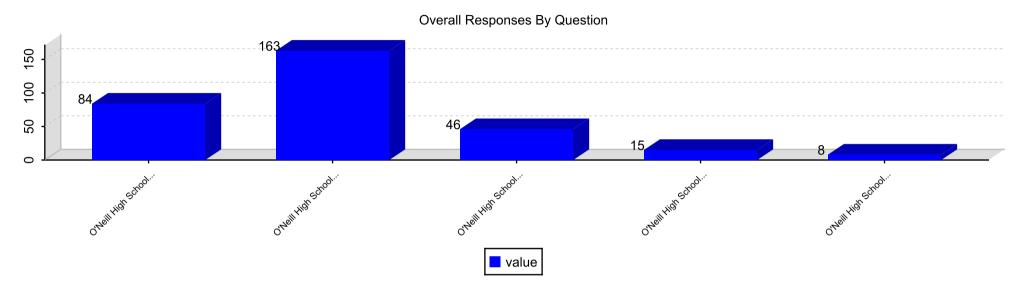


Question 25. In my school, a variety of resources are available to help me succeed (e.g., teaching staff, technology, media center).



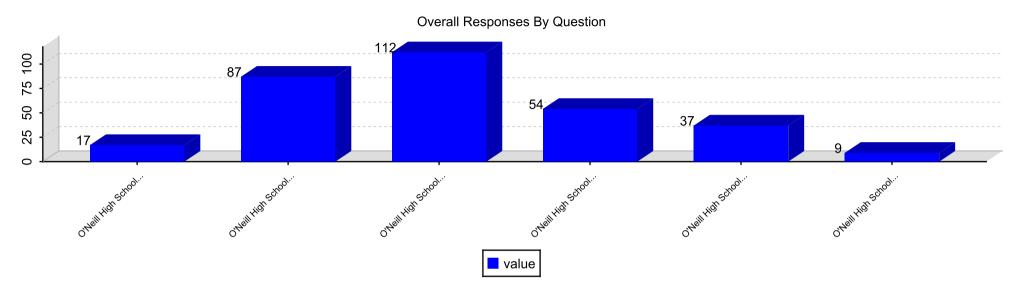


Question 26. In my school, computers are up-to-date and used by teachers to help me learn.

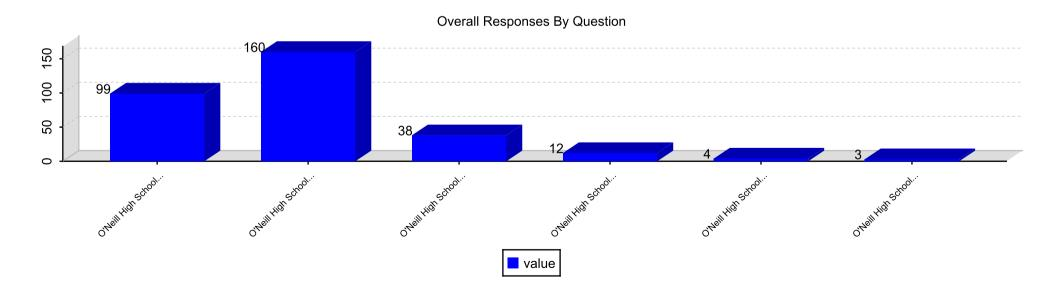


Question 27. In my school, students help each other even if they are not friends.



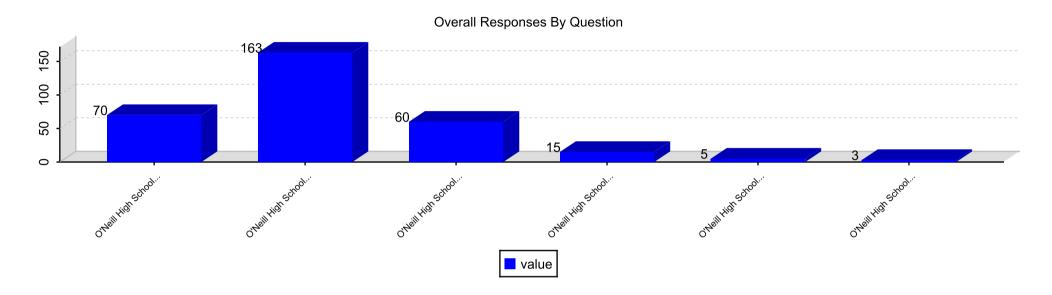


Question 28. In my school, I can participate in activities that interest me.





Question 29. In my school, I have access to counseling, career planning, and other programs to help me in school.

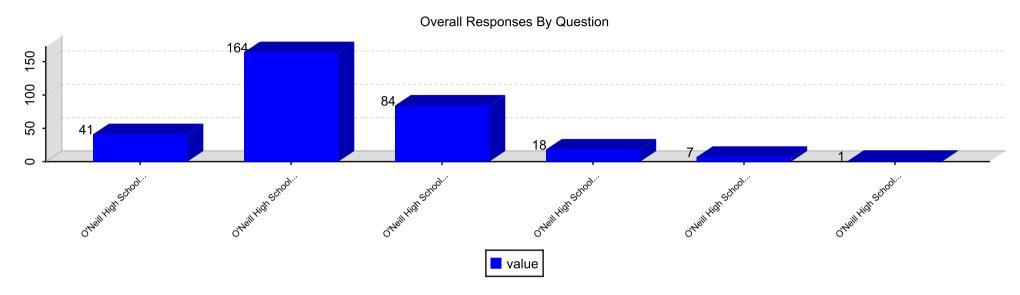


Section: Using Results for Continuous Improvement

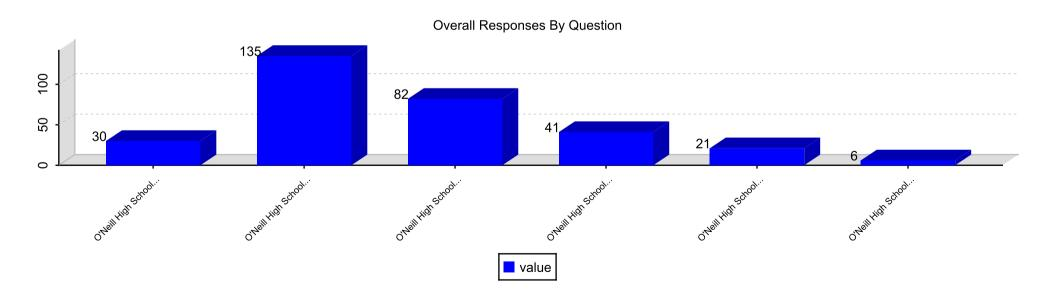
Responses By Question

Question 30. My school shares information about school success with my family and community members.





Question 31. My school considers students' opinions when planning ways to improve the school.





Question 32. My school prepares me for success in the next school year.

